

# **Multi-purpose balances**

for use in industry



# At home in all segments!

These floor scales always offer the right solution.

- Attractive basic range
- For virtually all fields of application
- Single range multi-range multi-interval
- Options and accessories offer flexibility

#### **Portfolio**

PFA574 - painted

PFA575 - galvanised

PFA579 - rustproof

#### **Operating range**

- Wet or dry
- Safe area
- Explosion hazard area

#### Weighing range

300 - 3000kg

#### **Verifiable resolution**

Single-range, Multi-range Multi-intervall

#### Options/accessories

- Analog/digital interface
- Different resolution
- Length of the connection cable can be selected
- · Smooth or fluted surfaces
- Ramp lanes
- Installation frame
- Pit mounting frame
- Checkered, smooth or ground surface
- AISI304/V2A or AISI316/V4A material selection

## Appealing design – Diversity through options and accessories

5 standard and 3 free dimension designs with weighing ranges from 300 – 3000 kg offer a convenient selection for your specific field of application. Numerous product options and a broad range of accessories allow these floor scales to be individually extended and configured.

Together with a suitable terminal, this then offers you an individual weighing system perfectly tuned to your requirements.

#### You decide the operating range

With its smooth, painted surface, the PFA574 is extremely well-suited for use in a dry environment. Are moisture and dampness present at the installation site? Is IP protection a priority? And are you therefore looking for a reliable and costeffective device? Then the PFA575, with its robust zinc surface for basic corrosion protection, is the model for you. Do you process aggressive or heavily corrosive substances? Is your weighing platform to be used in hygienically sensitive areas? Are intensive cleaning and optimum corrosion resistance key factors for you? Then the PFA579 floor scale is the best choice. It is manufactured

entirely from rustproof/acidproof stainless steel and unites high-grade materials with stainless steel load cells and the latest manufacturing technology to create an outstanding product.

## Single-range, multi-range, multi-graduation

Every model in this range of floor scales offers the optimum resolution for all weighing processes.

The standard weighbridges are equipped with a verifiable resolution of 1 x 3000e. Upon request, however, 1 x 6000e Single-range; 2 x 3000e Multi-range, Multi-intervall or 3 x 3000e Multi-range are also available. For non-verifiable use, these floor balances can be used with up to 30,000d of resolution thanks to the powerful A/D converter.

## Digital balance interface – nothing could be easier!

In addition to the analog data interface, you can also benefit from the advantages of digital weighing systems (IDNet). Because the weighbridges are ready for use once they are connected: plug'n weigh! The digital technology of the powerful A/D converter guarantees the direct and stable transfer of precise measurement values at all times, even during under utilization of the cells.

## Non-slip, smooth or ground — as you wish

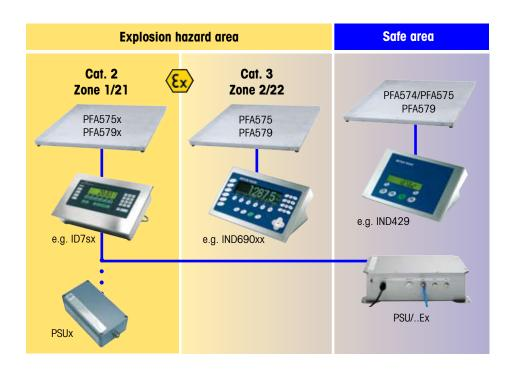
Both the weighing platforms and the ramps are available with a smooth (standard) or checkered (optional) surface. And they are of course coated, galvanized or made of rustproof/acidproof stainless steel. It's your choice. The load plate on PFA574 weighing platforms is welded in position. The load plates on the PFA575 and PFA579 models are screwed on and can be selected with various surface properties (e.g. sand blasted or ground) and materials (galvanized, rustproof/acidproof stainless steel). So you can expect the greatest possible flexibility.

#### A well-rounded assortment

Further accessories, such as installation frames, corner mountings for floor installation, pit installation frames and ramps round off the offer.

#### **Customer-specific balances**

If you do not find a suitable solution for your specific application despite the diverse offering, contact our sales division. Together, we will find the right solution for your needs.



#### Order your balance by dimensions

Tell us your specific dimensions and we will build you a platform based on those dimensions. The dimensions may range from 700x400 to 2000x1500mm.


Model	Standard sizes (mm)	Maximum load (kg)
DS	1000 x 1000	300 / 600 / 1500
D	1250 x 1000	300 / 600 / 1500 / 3000
E	1500 x 1250	300 / 600 / 1500 / 3000
ES	1500 x 1500	300 / 600 / 1500 / 3000
G	2000 x 1500	300 / 600 / 1500 / 3000
Free size		
FL	700 x 400 – 1000 x 1000	300 / 600 / 1500
FM	1000 x 1000 – 1500 x 1500	300 / 600 / 1500 / 3000
FH	1500 x 1500 – 2000 x 1500	300 / 600 / 1500 / 3000

Characteristics – Options	PFA574	PFA575 (x)	PFA579 (x)
Load plate mounting	welded	screwed	screwed
Load plate surface			
Smooth	Standard	Standard	Standard
Fluted	•	•	•
Ground	_	-	•
Load plate material			
Painted	•	-	_
Hot dip galvanised	_	•	-
Stainless steel AlSl304/316	_	• / –	• / •
Weighbridge versions			
oad frame on setting feet	Standard	Standard	Standard
_oad frame + installation frame	•	•	•
Readability			
1 x 3000e	Standard	Standard	Standard
2 x 3000e MR	•	•	•
2 x 3000e MI	•	•	•
1 x 6000e	•	•	•
3 x 3000e MR	• 1)	• 1)	• 1)
nterface			
Analog	Standard	Standard	Standard
Digital (IDNet)	•	•	•
Connection cables			
ō m	Standard	Standard	Standard
10 m	•	•	•
20 m <sup>2)</sup>	•	•	•
Protection level	IP65	IP68	IP68
Explosion hazard area			
Zone 2/22	_	PFA575	PFA579
Zone 1/21	_	PFA575x	PFA579x

<sup>1) 300</sup>kg/3 x 3000 eMR is not possible, 600kg/3 x 3000 eMR up to 1250 x 1000mm only;

<sup>&</sup>lt;sup>2)</sup> not available for PFA575x/PFA579x

### **Crucial details**



- The adjustable feet with their specially developed shape ensure optimum force transmission to the load cell. This compensates for slight twisting during installation, any unevenness in the floor or any contamination.
- The measuring cells

are equipped with overload protection, which improves the longevity of the weighbridge and guarantees ruggedness and reliability.

■ The level indicator simplifies floor installation for calibratable applications. It is not necessary to fix it to the floor.

- The electronics package of the weighbridge is readily accessible from above for servicing. This makes costly disassembly of the weighbridge unnecessary. The measuring cell cables are laid in the frame, which protects them from any possible damage.
- The mechanicals of the floor scales are designed to handle several times the weighing capacity. Any sagging of the design is thereby reduced to a minimum, which has a positive effect on repeatability, hysteresis and linearity. Robot-assisted production guarantees a maximum degree of accuracy and always ensures the same quality.
- The ramp lanes are inserted into the corner plates or into the installation frame and can be removed for cleaning using the built-in handles.





Standard configurations	PFA574/575/579				
Maximum load	kg	300	600	1500	3000
el/Max1	kg	0,1/300	0,2/600	0,5/1500	1/3000
Minimum load	kg	2	4	10	20
Zero setting area	kg	± 6	± 12	± 30	± 60
Zero setting range	kg	-6+54	-12+108	-30+270	-60+540
Tare range (subtractive)	kg	0 to maximum	load		
Max. pre-load	kg	400	1400 1)	2500 <sup>2)</sup>	1200
Measuring principle / max. capacity stat.					
Centric	kg	3500	3500	4500/3500 <sup>3)</sup>	4500/3500 3)
Side	kg	2300	2300	3000/2300 3)	3000/2300 3)
Corner	kg	1150	1150	1500/1150 <sup>3)</sup>	1500/1150 <sup>3)</sup>
Weighing accuracy					
Repeatability (s)					
1x3000e, 2x3000e MR	kg	0.04	0.06	0.15	0.3
1x6000e SR, 2x3000e MI, 3x3000e MR	kg	0.02	0.03	0.07	0.15
Linearity (typ.) +/-					
1x3000e, 2x3000e MR	kg	0.05	0.1	0.2	0.4
1x6000e SR, 2x3000e MI, 3x3000e MR	kg	0.03	0.05	0.1	0.2
Corners (1/3 Max. load) (typ.) +/-					
1x3000e, 2x3000e MR	kg	0.07	0.14	0.35	0.7
1x6000e SR, 2x3000e MI, 3x3000e MR	kg	0.04	0.07	0.14	0.4

 $<sup>^{1)}</sup>$  at 3x3000e MR the pre-load is reduced to 120 kg;  $^{2)}$  at 3x3000e MR the pre-load is reduced to 500 kg;  $^{3)}$  for PFA57.. G/FH All PFA57 floor balances correspond to OIML verification class III, permitted for a temperature range of -10 to +40°C.

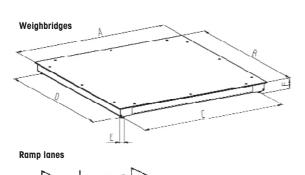
### Quick and easy:

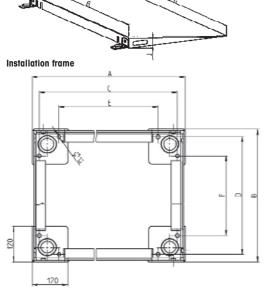
### Installation

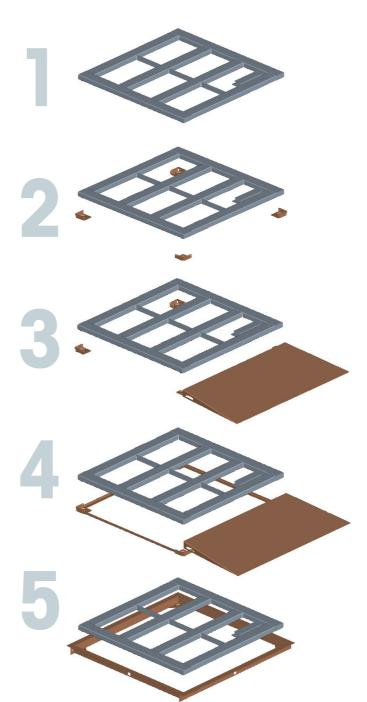
Due to the low overall height of just 80 mm\*, the floor scales in this range are ideally suited to floor installation with ramps and pit installation.

#### There are various solutions for floor installation:

- 1 Place the weighbridge directly onto the floor. Anti-slip rubber disks on the setting feet prevent the weighbridge sliding. The preassembled level indicator means it is not necessary to fix the unit to the floor for calibrated operation.
- **2** Or you can secure the balance using the corner plates on the floor or in an existing pit. In this way, the weighbridge is protected from longitudinal or lateral forces.
- **3** The balance is held in place with the aid of the ramp fastening bracket. A pluggable version of the ramps is possible with additional corner plates.
- **4** The installation frame offers the simplest and easiest floor installation: Secure the installation frame using dowels, then insert the weighbridge. Align it and you are finished. The ramp lanes can be attached directly.
- **5** For a **pit installation**: A hot dip galvanised or stainless steel pre-installed pit frame is available to you. Encase the pit frame in cement, then insert the weighbridge. Align it and you are finished. The installation time is reduced to a minimum.







\* 80 mm for floor installation, 85 mm with corner plate, installation frame or ramp lane

#### **Dimensions**

Dimensions						
Weighbridges	Α	В	С	D	E	F
DS	1000	1000	899	899	Ø 40	80
D	1250	1000	1149	899	Ø 40	80
E	1500	1250	1399	1149	Ø 40	80
ES	1500	1500	1399	1399	Ø 40	80
G	2000	1500	1899	1399	Ø 40	80
FL	700-1000	400-1000	A -101	B -101	Ø 40	80
FM	700-1500	400-1500	A -101	B-101	Ø 40	80
FH	1500-2000	400-1500	A -101	B -101	Ø 40	80
Ramp lanes		G	Н	1	J	
Ramp 1000		1000	1150	830	85	
Ramp 1250		1250	1400	830	85	
Ramp 1500		1500	1650	830	85	
Ramp to 1000		400-1000	G +150	830	85	
Ramp to 1500		1000-1500	G+150	830	85	
Installation frame	Α	В	С	D	E	F
DS	1000	1000	950	950	820	820
D	1250	1000	1200	950	1070	820
E	1500	1250	1450	1200	1320	1070
ES	1500	1500	1450	1450	1320	1320
G	2000	1500	1950	1450	1820	1320
FL	700-1000	400-1000	A -50	B -50	A -180	B -180
FM	700-1500	400-1500	A -50	B -50	A -180	B -180
FH	1500-2000	400-1500	A -50	B -50	A -180	B -180

(all dimensions in mm)

#### **Accessories PFA574**

Ramp, painted black, smooth surface				
Width 1000mm	22016719			
Width 1250mm	22016720			
Width 1500mm	22016721			
Ramp F, Width < 1000mm	22016722			
Ramp F, Width > 1000mm	22016723			
Option pattern surface				
painted black	22016724			
Installation frame, painted black	(			
Size DS	22016649			
Size D	22016650			
Size E	22016651			
Size ES	22016652			
Size G	22016653			
Size FL	22016654			
Size FM	22016655			
Size FH	22016656			

#### **Accessories PFA575**

Ramp, hot dip galvanised, smooth	surface
for PFA575(x)	
Width 1000mm	22016725
Width 1250mm	22016726
Width 1500mm	22016727
Ramp F, Width < 1000mm	22016728
Ramp F, Width > 1000mm	22016729
Opt. pattern surface, hot dip galvan	.22016730
Ramp, stainless steel AISI304 / V	
smooth surface, for PFA575 / PFA	579(x)
Width 1000mm	22016731
Width 1250mm	22016732
Width 1500mm	22016733
Ramp F, Width < 1000mm	22016734
Ramp F, Width > 1000mm	22016735
Opt. pattern surface, stainless steel	22016736
Option, ground surface	22019491
Ramp, stainless steel AISI316 / V	4A,
smooth surface, for PFA579(x)	
Width 1000mm	22019481
Width 1250mm	22019482
Width 1500mm	22019483
Ramp F, Width < 1000mm	22019484
Ramp F, Width > 1000mm	22019485
Opt. pattern surface, stainless steel	22019448
Option, ground surface	22019491
Installation frame, hot dip galvani	sed
for PFA575	

### Installation frame, stainless steel AISI304 /

12A, 101 11A0/3(A)/11A0/3(A)	
Size DS	22019457
Size D	22019458
Size E	22019459
Size ES	22019460
Size G	22019461
Size FL	22019462
Size FM	22019463
Size FH	22019464



Size FM

Installation frame, stainless steel AISI316 / V4A, suitable for PFA579(x)		
Size D	22019466	
Size E	22019467	
Size ES	22019468	
Size G	22019469	
Size FL	22019470	

22019471

Size FH 22019472 Pit frame, hot dip galvanised, completely installed, suitable for PFA574/PFA575(x) 22016685 Size DS 22016686 Size D Size E 22016687 Size ES 22016688 Size G 22016689 Size FL 22016690 Size FM 22016691 Size FH 22016692

#### Pit frame, stainless steel AISI304 / V2A, completely installed, suitable for PFA575(x) / PFA579(x)

Size DS	22016693
Size D	22016694
Size E	22016695
Size ES	22016696
Size G	22016697
Size FL	22016698
Size FM	22016699
Size FH	22016700

#### Pit frame, stainless steel AISI316 / V4A, completely installed, suitable for PFA579(x) Size DS 22019473 Size D 22019474 22019475 Size E Size ES 22019476 Size G 22019477 Size FL 22019478 22019479 Size FM

Size FH	22019480
Corner plates, set consisting of	2 pieces
Painted	22016701
Hot dip galvanised	22016702
Stainless steel AlSI304 / V2A	22016703



#### IDNet accessories



22016677

22016678

22016679

22016680

22016681

22016682

22016683

22016684

**Connection cable extension,** 10 m long, pluggable at both ends, for remote positioning of the IDNet terminal 00504134

Stainless steel AlSI316 / V4A



**Connector set**, for continuous extension of the connecting cable to 100 m, with two terminal boxes. Box at terminal end with connecting cable 2. 5 m long 00504133



**Special cable from the spool,** in combination with the connector set for continuous extension of the connecting cable for IDNet-Terminals. 00504177

www.mt.com

22019492

Please visit our site for more information

#### Mettler-Toledo AG

Size DS

Size D

Size E

Size ES

Size G

Size FL

Size FM

Size FH

CH-8606 Greifensee Tel. +41 44 944 22 11 Fax +41 44 944 30 60

Subject to technical changes © 06/2008 Mettler-Toledo AG Printed in Germany 22015839



**Νεύτων Τεχνολογίες ΑΒΕΕ** Γέρακα 113,Τ.Θ. 67934

15344 Γέρακας Τηλ: 210 6654544 Fax: 210 6654545 marketing@nefton.gr